The Prevention Agenda: Promoting the Public's Health in a Challenging Time

October, 2017

John Auerbach President & CEO Trust for America's Health





slı.do

Join at slido.com #Q149



Questions? Comments?



Who we are What we do

Policy
Advocacy
Communications




The Problem and Need for Action

Sick-care not health-promotion system.

Little investment in public health and prevention to improve health



Optimal Health for all With Equity Focus



Public Health 3.0

- Chief HealthStrategist
- Timely, granular data
- □ Health care links
- Policy-oriented
- □ Upstream



Public Health 3.0

A Call to Action to Create a 21st Century Public Health Infrastructure

Health In & Beyond the MD Office

- → School-Based Programs to Increase Physical Activity
- → School-Based Violence Prevention
- → Safe Routes to School
- → Motorcycle Injury Prevention
- → Tobacco Control Interventions
- → Access to Clean Syringes
- → Pricing Strategies for Alcohol Products
- → Multi-Component Worksite Obesity Prevention

SCHOOL D

÷



Clinical Interventions

Long Lasting Protective Interventions

Changing the Context

Making the healthy choice the easy choice

- → Early Childhood Education
- → Clean Diesel Bus Fleets
- → Public Transportation System
- → Home Improvement Loans and Grants
- → Earned Income Tax Credits
- → Water Fluoridation

Social Determinants of Health

IMPACT IN

Threats To The Public's Health





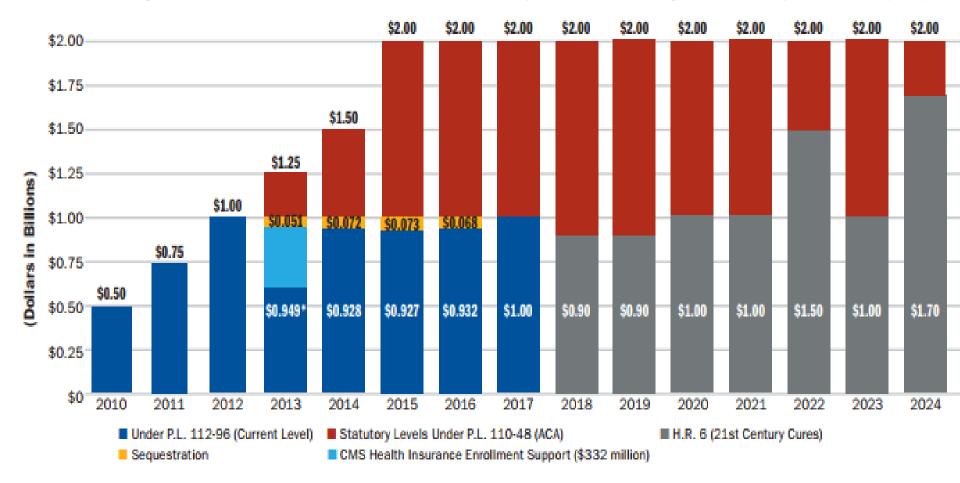
Multiple ACA Repeal Efforts

- Decrease insured by millions.
- End essential services
- Cap Medicaid
- Block access to care for some



Prevention Fund Allocations Limited Over Time – Still At Risk

Prevention and Public Health Fund Allocations (FY 2010 to FY 2025): Funding Under P.L. 112-96 and Under H.R. 6 (21st Century Cures) vs. Funding Established by P.L. 110-48 (ACA)



Administrative, Regulatory & Exec Order "Reform"

- Admin: cut to outreach budget & decision not to enforce mandates
- Executive order: end subsidies & change insurance rules
- Laws: allows reversal of recent regulations



Proposed Budget Cuts

TRUMP PROPOSED BUDGET CUTS IMPACT ON LOW-INCOME AMERICANS



TRUMP'S BUDGET

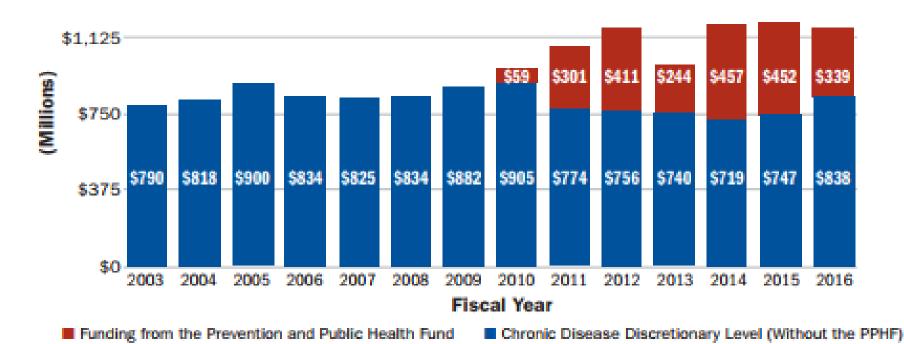
BLUEPRINT CUTS FUNDS FOR HUD, EDUCATION, AND HHS



CDC Chronic Disease Funding

Chronic Disease Funding — Fiscal Year 2003 to Fiscal Year 2016*

\$1.500



*FY 2010-2016 values are supplemented by the Prevention and Public Health Fund

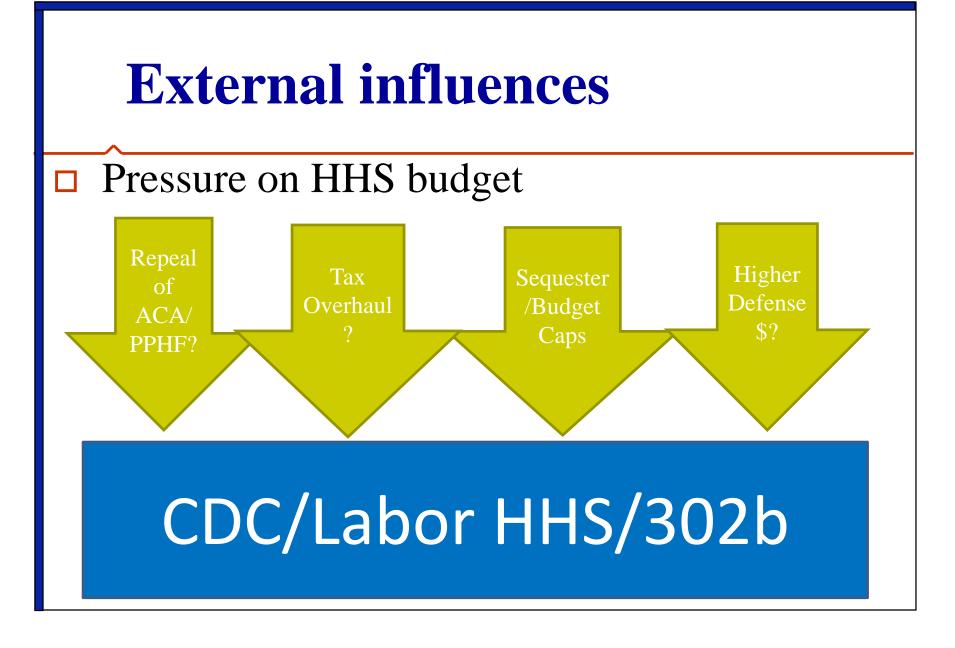
Cuts to CDC community prevention programs (2000 – present) (active)

- Racial and Ethnic Approaches to Community Health (REACH) – multiple
- □ Steps to a Healthier US
- □ Strategic Alliance for Health
- Natl. Networks for Community Change
- Pioneering Healthier
- □ ACHIEVE
- Communities Putting
 Prevention to Work (CPPW)


- Community Transformation Grants (CTG)
- Partnerships to Improve Community Health
- State and Local Public Health Actions to Prevent Obesity, Diabetes, and Heart Disease and Stroke (1422)
- A Comprehensive Approach to Good Health and Wellness in Indian Country
- Programs to Reduce Obesity in High Obesity Areas

Budget – FY2018 so far...

- House Budget Committee: Defense up by \$72B, Non-defense down by \$5B
- House/Senate Approp. Committees passed Labor-HHS bills – relatively flat funding (CDC cut by \$56 – 163 M).
- □ Continuing Resolution passed thru 12/15




What's The Response ?





Inside the Beltway

- The Non-Profits: Coalitions
 - Unified partners
 - Division of labor
- Federal Staff: Keep standing relationships
- New Appointees: Support & assist skilled officials



Congressional Briefings

- The Public Health Response to the Recent Hurricanes October, 2017
- □ Obesity November, 2017
- Lead Poisoning October,
 2017
- Emergency Preparedness –
 March & June, 2017



Non-Partisan Efforts





Outside the Beltway

□ Translate what's happen □ Explain local impact of proposals □ Mobilize strategically



CDC Investments by State - At Risk

Critical CDC Public Health Investments are at Risk:

The Impact in New York

Total Amount to New York:

\$41,517,446

667 jobs Are estimated as supported by these funds annually*

\$5,854,395 to support vaccines for needy children and adults \$10,438,530 to the Department of Public Health for **core stateidentified needs** \$3,089,349 in infectious disease prevention including health careassociated infections

AA	AB	AC	AD	AE	AF	AG	AH			
а а										
Adults Who Had a Cholesterol Screening					% of Adults Who Currently Smoke					
Rate	State	US Representative (District)		Rank	Rate	State	US Representative (District)			
81.5	USA				17.5	USA				
84.7	Maryland	Jamie Raskin (MD-8)		1	7.9	Utah	Jason Chaffetz (UT-3)			
84.4	New Jersey	Leonard Lance (NJ-7)		2	8.3	California	Ro Khanna (CA-17)			
84.2	Florida	Vern Buchanan (FL-16)		3.5	8.8	California	Jackie Speier (CA-14)			
84.2	Florida	Daniel Webster (FL-11)		3.5	8.8	California	Zoe Lofgren (CA-19)			
84.1	New York	Thomas R. Suozzi (NY-3)		5	9.2	Utah	Mia B. Love (UT-4)			
84.1	New Jersey	Josh Gottheimer (NJ-5)		6	9.4	California	Anna G. Eshoo (CA-18)			
83.4	New Jersey	Rodney P. Frelinghuysen (NJ-11)		7	9.5	Utah	Chris Stewart (UT-2)			
83.4	New Jersey	Christopher H. Smith (NJ-4)		8	9.9	Utah	Rob Bishop (UT-1)			
83.1	Massachusetts	William R. Keating (MA-9)		9	10.0	Washington	Adam Smith (WA-9)			
83.1	New Jersey	Thomas MacArthur (NJ-3)		11	10.1	California	Eric Swalwell (CA-15)			
83.1	Florida	Bill Posey (FL-8)		11	10.1	California	Julia Brownley (CA-26)			
83.0	Maryland	Andy Harris (MD-1)		11	10.1	Maryland	Jamie Raskin (MD-8)			
83.0	Florida	Lois Frankel (FL-21)		13	10.2	California	Nancy Pelosi (CA-12)			
82.8	New York	Kathleen M. Rice (NY-4)		14	10.4	California	Barbara Lee (CA-13)			
82.8	Connecticut	James A. Himes (CT-4)		16	10.5	California	Judy Chu (CA-27)			
82.8	Massachusetts	Seth Moulton (MA-6)		16	10.5	California	Edward R. Royce (CA-39)			
82.7	Florida	Brian J. Mast (FL-18)		16	10.5	California	J. Luis Correa (CA-46)			
82.7	Florida	Charlie Crist (FL-13)		18	10.6	California	Mimi Walters (CA-45)			
			1							

: (

dy

- 1-

Sheet1

Getting Out of the DC Bubble





Diving Deep into Key Issues

A Funding Crisis for Public Health and Safety:

STATE-BY-STATE PUBLIC HEALTH FUNDING AND KEY HEALTH FACTS





O DE DESTRUCTION DE LA COMPACIÓN DE LA COMPACI

Ready or Not

PROTECTING THE PUBLIC'S HEALTH FROM DISEASES, DISASTERS AND BIOTERRORISM





APRIL 20

Communicating Success

EXAMPLES OF RETURN ON INVESTMENTS FOR PREVENTION EFFORTS

Five Strongest School-based Substance Misuse Prevention Programs	3.80:1 to 34:1	Community-based Nutrition, Activity and Tobacco Prevention Programs	5.60:1	Lead Abatement Programs	17:1 to 221:1
Supportive Housing Programs for High-Need Patients	2:1 to 6:1	Community Health Worker Navigator, Referral and Case Management Programs	2:1 to 4:1	Early Childhood Education Programs	4:1 to 12:1 ⁵⁵
Child Asthma Prevention Programs	1.46:1 to 7:1	WIC Program Savings in Healthcare Costs for Infants	2:1 to 3:1	Nurse Home Visiting for High Risk Infant	5.70:1

Advancing Positively:

Not Just Reacting to the Latest Blow

Identifying legislative and budgetary priorities with the potential to succeed





TFAH Report on Opioids and Alcohol Misuse and Suicide



Remaining Resilient

IT'S A MARATHON NOT A SPRINT

Thank you to our sponsors



Credentialing Excellence in Health Education



Coalition of National Health Education Organizations





Eta Sigma Gamma





Questions?